Product data sheet

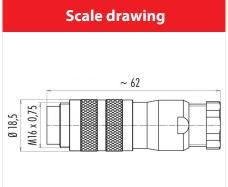
Miniature connectors




Product description M16 IP67 cable connector, Contacts: 16, 6.0 - 8.0 mm, shieldable, solder, IP67, UL

M16 IP67 series 423 Order number 99 5455 15 16







You can find the component part drawing and assembly instructions on the next page.

Technical data

General values

Connector design Connector locking system Termination Wire gauge (mm) Wire gauge (AWG) Cable outlet Upper limit temperature Lower limit temperature Customs tariff number Packaging Unit

Cable data

Approval 1

cable connector screw solder 85369010 20

max. 0.25 mm² max. 24 6.0 - 8.0 mm 95 ℃ − 30 °C

UL

Electrical values

Rated current (40 °C) 3 A Rated voltage 60 V Rated impulse voltage 500 V Pollution degree Overvoltage category Insulating material group Ш $\geq 10^{10} \, \Omega$ Insulation resistance EMC compliance shieldable Degree of protection IP67 > 500 Mating cycles Mechanical operation

Material

Contact material Contact plating Contact body material REACH SVHC

CuZn (brass) Au (gold) PBT (UL94 V-0) CAS 96-45-7 (Imidazolidine-2-thione) CAS 7439-92-1 (Lead)

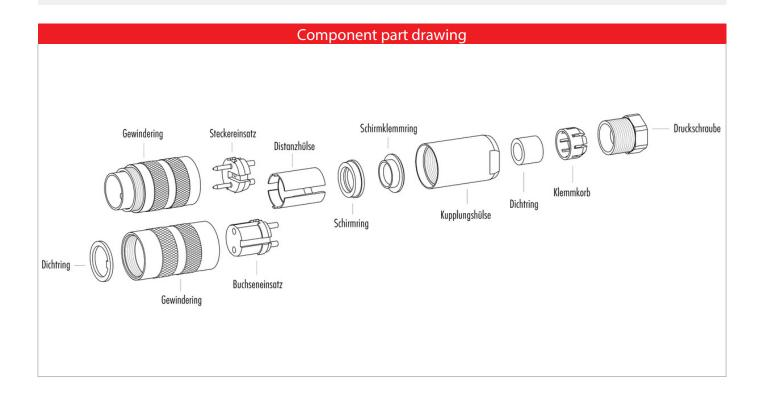
Product data sheet

Miniature connectors



Product description M16 IP67 cable connector, Contacts: 16, 6.0 - 8.0 mm, shieldable, solder, IP67, UL

Area **M16 IP67 series 423**Order number **99 5455 15 16**



Gerade Version (Ausführung mit Schirmklemmring) 1. Druckschraube, Klemmkorb, Dichtung, Distanzhülse und ersten Schirmklemmring auffädeln. 2. Litzen ablösene, Schirm aufweiten und zweiten Schirmklemmring auffädeln. 3. Litzen anlöten, Distanzhülse montieren, die beiden Klemmringe mit dem Schirm zusammenschieben und überstehenden Schirm abschneiden. 4. Übrige Teile gemäß Darstellung montieren.



Product data sheet

Miniature connectors



Product description M16 IP67 cable connector, Contacts: 16, 6.0 - 8.0 mm, shieldable, solder, IP67, UL

Area **M16 IP67 series 423**Order number **99 5455 15 16**

Security notices

The connectors are designed for use in plant, control system and electrical equipment. The end user is responsible for checking whether the connectors are suitable for use in other applications.

Connectors with degree of protection IP 67 and IP 68 are not suitable for use under water. When used outdoors, the connectors must be separately protected against corrosion. For further information about IP degrees of protection refer to 'Technical support' in the Download Centre.

To lock the cable connector to the equipment connector, the threaded ring is tightened until it is 'finger-tight' (approx. 50 cNm).